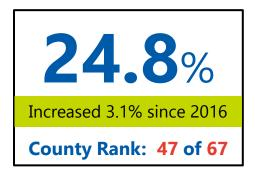
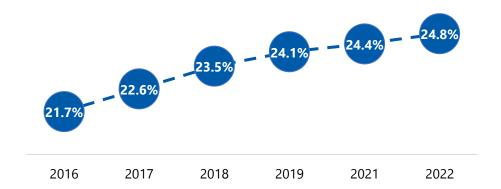
# DEGREE ATTAINMENT PROFILE

## **Madison County**



#### Residents aged 25-64 with a high-quality degree





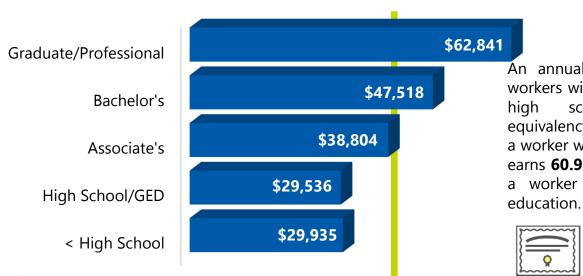
#### **Statewide Rankings, Selected Criteria**

| Attainment Rate |            |       |  |  |
|-----------------|------------|-------|--|--|
| Rank            | County     | AA+   |  |  |
| 45              | Columbia   | 25.5% |  |  |
| 46              | Okeechobee | 25.2% |  |  |
| 47              | Madison    | 24.8% |  |  |
| 48              | Gilchrist  | 24.0% |  |  |
| 49              | Baker      | 23.3% |  |  |

| Attainment Rate by Population |           |            |       |  |
|-------------------------------|-----------|------------|-------|--|
| Rank                          | County    | Total Pop. | AA+   |  |
| 55                            | Holmes    | 17,750     | 17.0% |  |
| 56                            | Gilchrist | 17,009     | 24.0% |  |
| 57                            | Madison   | 16,087     | 24.8% |  |
| 58                            | Dixie     | 15,144     | 15.5% |  |
| 59                            | Jefferson | 13,168     | 25.7% |  |

| Percent Living Below Poverty Level |            |         |       |  |
|------------------------------------|------------|---------|-------|--|
| Rank                               | County     | % Below | AA+   |  |
| 59                                 | Glades     | 21.9%   | 16.3% |  |
| 60                                 | Hendry     | 22.3%   | 19.5% |  |
| 61                                 | Madison    | 22.4%   | 24.8% |  |
| 62                                 | Washington | 22.7%   | 18.7% |  |
| 63                                 | Putnam     | 22.8%   | 19.4% |  |

### **Median Earnings by Education/Training Level**



An annual dividend is paid to workers with education beyond a diploma school equivalency. In Madison County, a worker with a bachelor's degree earns 60.9% more per year than a worker with a high school







Overall: \$36,530

