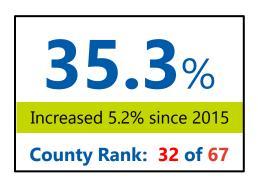
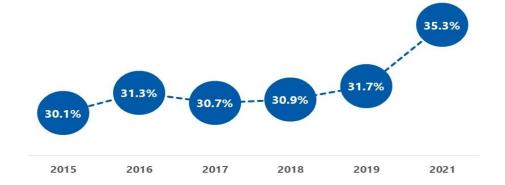
# DEGREE ATTAINMENT PROFILE

## **St. Lucie County**



#### Residents aged 25-64 with a high-quality degree<sup>1,3</sup>





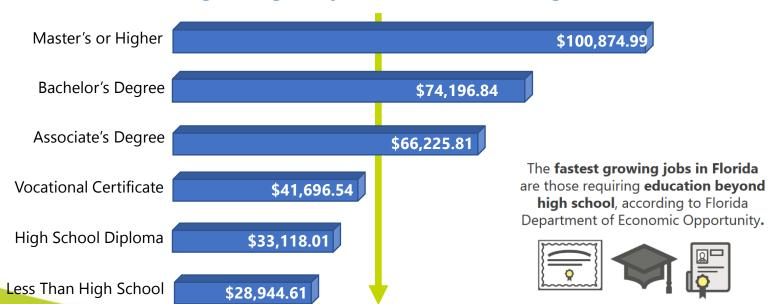
### County-by-county comparisons based on selected criteria<sup>1</sup>

| Attainment Rate |           |       |  |  |
|-----------------|-----------|-------|--|--|
| Rank            | County    | Rate  |  |  |
| 30              | Osceola   | 37.9% |  |  |
| 31              | Lee       | 36.9% |  |  |
| 32              | St. Lucie | 35.3% |  |  |
| 33              | Charlotte | 33.9% |  |  |
| 34              | Polk      | 31.3% |  |  |

| Attainment Rate by Population |           |            |       |  |
|-------------------------------|-----------|------------|-------|--|
| Rank                          | County    | Total Pop. | Rate  |  |
| 18                            | Collier   | 372,797    | 42.3% |  |
| 19                            | Marion    | 370,372    | 30.1% |  |
| 20                            | St. Lucie | 324,599    | 35.3% |  |
| 21                            | Escambia  | 318,828    | 40.0% |  |
| 22                            | Leon      | 290,965    | 57.1% |  |

| Percent Living Below Poverty Level |            |         |       |  |
|------------------------------------|------------|---------|-------|--|
| Rank                               | County     | % Below | Rate  |  |
| 21                                 | Palm Beach | 11.6%   | 47.1% |  |
| 22                                 | Baker      | 11.7%   | 23.8% |  |
| 23                                 | St. Lucie  | 11.8%   | 35.3% |  |
| 24                                 | Lee        | 12.0%   | 36.9% |  |
| 25                                 | Pasco      | 12.2%   | 39.1% |  |

## **Average Wages by Education/Training Level<sup>2</sup>**



Average: \$46,172.10