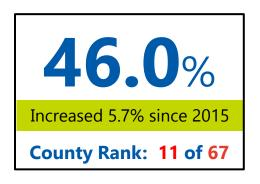
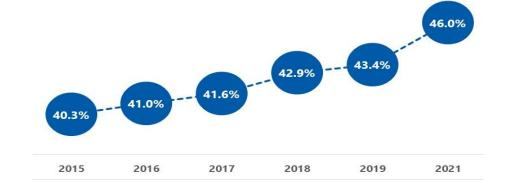
# DEGREE ATTAINMENT PROFILE

## **Okaloosa County**



#### Residents aged 25-64 with a high-quality degree<sup>1,3</sup>





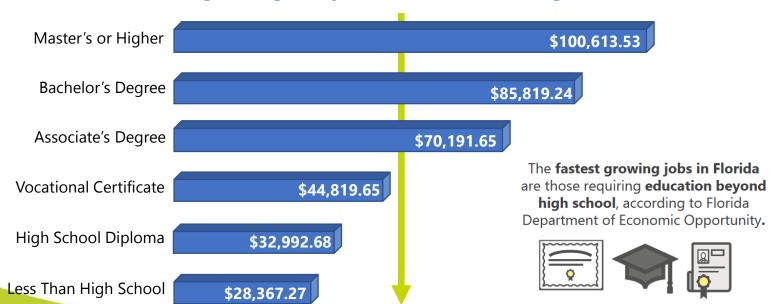
### County-by-county comparisons based on selected criteria<sup>1</sup>

Attainment Rate				
Rank	County	Rate		
9	Pinellas	47.0%		
10	Broward	46.6%		
11	Okaloosa	46.0%		
12	Sarasota	45.6%		
13	Martin	44.9%		

Attainment Rate by Population					
Rank	County	Total Pop.	Rate		
24	St. Johns	265,724	56.3%		
25	Clay	216,308	39.4%		
26	Okaloosa	209,230	46.0%		
27	Hernando	192,128	30.7%		
28	Charlotte	184,837	33.9%		

Percent Living Below Poverty Level				
Rank	County	% Below	Rate	
15	Lake	10.7%	38.3%	
16	Indian River	10.7%	41.8%	
17	Okaloosa	11.0%	46.0%	
18	Monroe	11.0%	43.2%	
19	Flagler	11.1%	38.8%	

## **Average Wages by Education/Training Level<sup>2</sup>**



Average: \$49,670.79