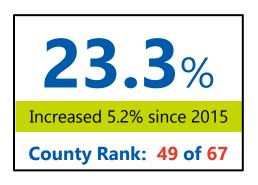
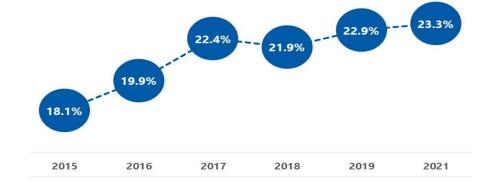
DEGREE ATTAINMENT PROFILE

Franklin County



Residents aged 25-64 with a high-quality degree^{1,3}





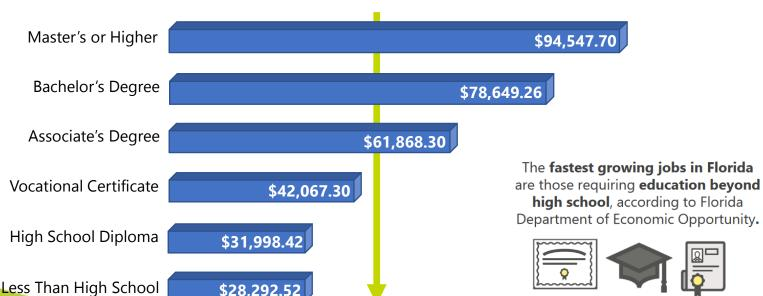
County-by-county comparisons based on selected criteria¹

Attainment Rate				
Rank	County Rate			
47	Madison	24.4%		
48	Baker	23.8%		
49	Franklin	23.3%		
50	Suwannee	23.1%		
51	Gilchrist	22.5%		

Attainment Rate by Population				
Rank	County	Total Pop.	Rate	
62	Hamilton	13,973	14.6%	
63	Calhoun	13,863	15.3%	
64	Franklin	12,232	23.3%	
65	Glades	12,183	14.7%	
66	Lafayette	8,343	10.2%	

Percent Living Below Poverty Level				
Rank	County	% Below	Rate	
51	Calhoun	18.2%	15.3%	
52	Holmes	18.8%	16.0%	
53	Franklin	19.1%	23.3%	
54	Leon	19.3%	57.1%	
55	Bradford	19.4%	16.3%	

Average Wages by Education/Training Level²



Average: \$46,566.32

