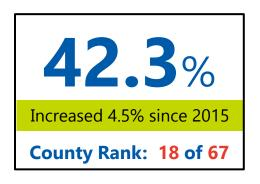
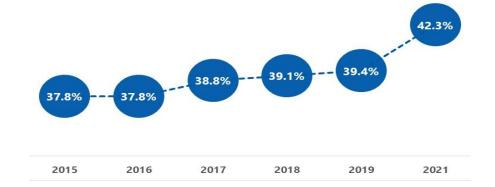
DEGREE ATTAINMENT PROFILE

Collier County



Residents aged 25-64 with a high-quality degree^{1,3}





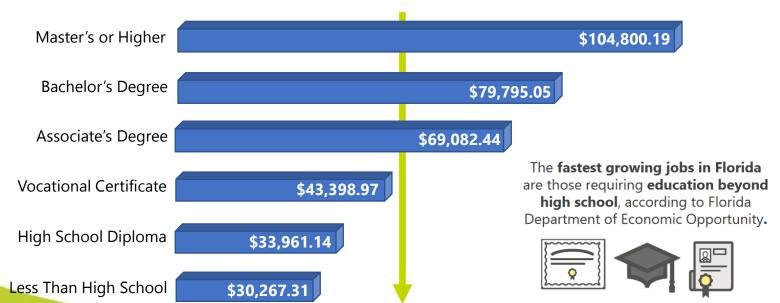
County-by-county comparisons based on selected criteria¹

Attainment Rate				
Rank	County	Rate		
16	Monroe	43.2%		
17	Duval	42.4%		
18	Collier	42.3%		
19	Indian River	41.8%		
20	Manatee	41.1%		

Attainment Rate by Population				
Rank	County	Total Pop.	Rate	
16	Osceola	380,331	37.9%	
17	Lake	375,059	38.3%	
18	Collier	372,797	42.3%	
19	Marion	370,372	30.1%	
20	St. Lucie	324,599	35.3%	

Percent Living Below Poverty Level				
Rank	County	% Below	Rate	
12	Martin	10.5%	44.9%	
13	Brevard	10.6%	47.1%	
14	Collier	10.6%	42.3%	
15	Lake	10.7%	38.3%	
16	Indian River	10.7%	41.8%	

Average Wages by Education/Training Level²



Average: \$47,960.17

