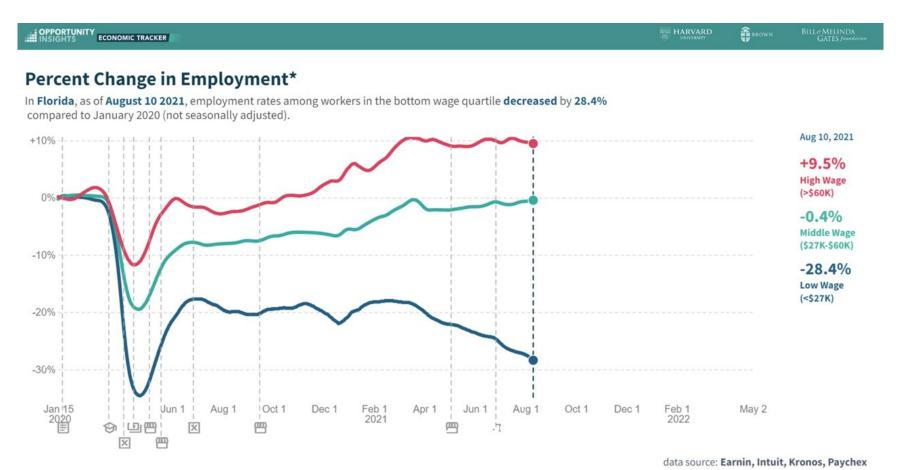


What's Wrong with Florida FAFSA Completion - What happened and why?

A tale of two recoveries



People with higher education levels **recovered fastest** from recessions

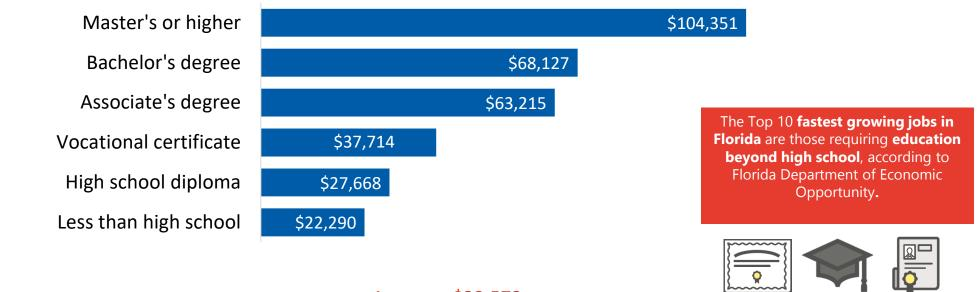
*Change in employment rates (not seasonally adjusted), indexed to January 4-31, 2020. This series is based on payroll data from Paychex and Intuit, worker-level data on employment and earnings from Earnin, and timesheet data from Kronos. The dotted line is a prediction of employment rates based on Kronos and Paychex data.



Source: TracktheRecovery.org

The more you learn the more you *earn!*

Median annual wages in Florida by education/training level



Average: \$33,572

Median Earnings: Florida Department of Economic Opportunity, 2017.

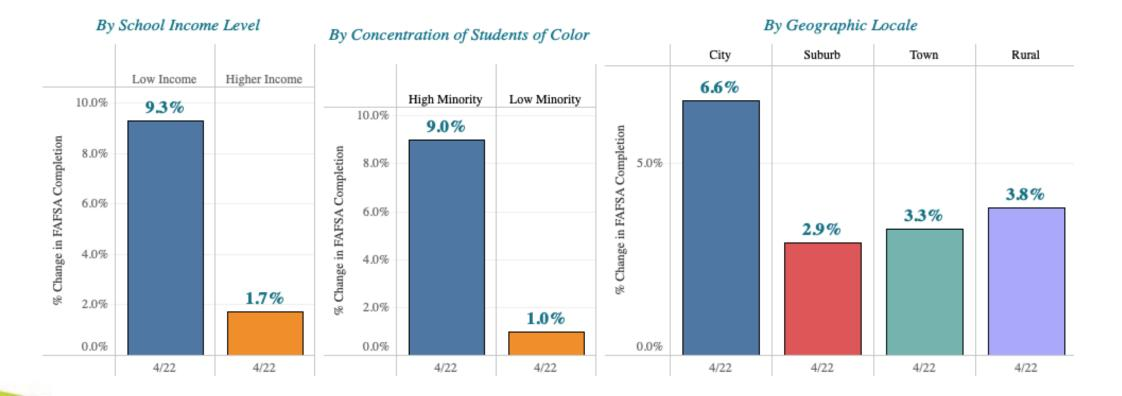




Affordability is still the biggest barrier to education beyond high school

National FAFSA Completion

% Change in FAFSA Completion Year-Over-Year by Selected Characteristics

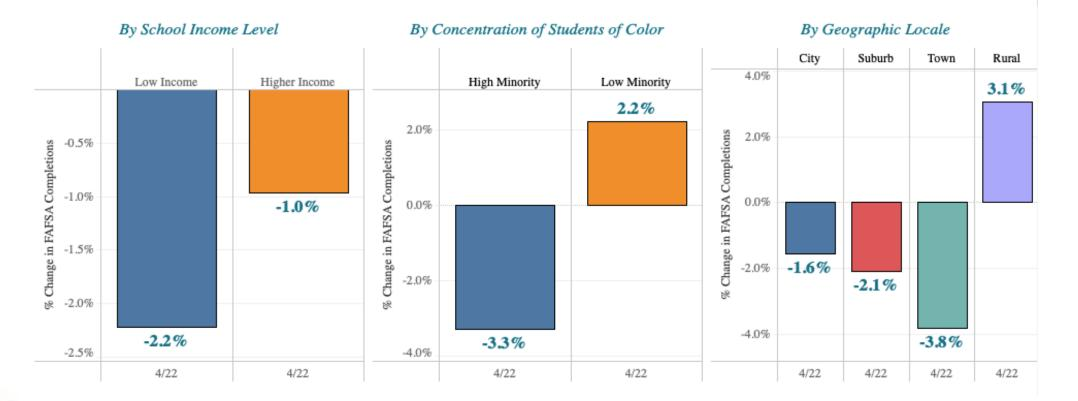


Source: NCAN Form Your Future FAFSA Tracker



Florida FAFSA Completion

% Change in FAFSA Completion Year-Over-Year by Selected Characteristics (Florida)



Source: NCAN Form Your Future FAFSA Tracker

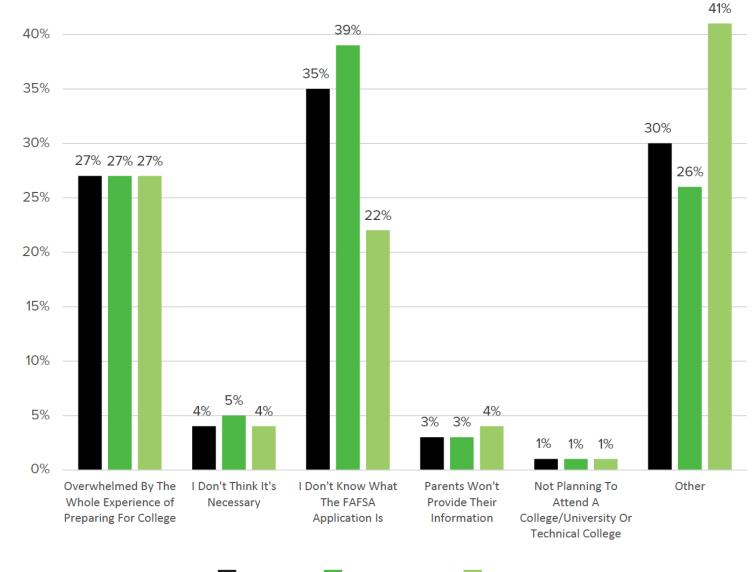


Florida FAFSA Challenge History



	# of participating host sites	Challenge Completion Rates (end of March)	Completion through June
2015-16	47 host sites	25.0%	51.2%
2016-17	180 host sites	34.1%	61.0%
2017-18	262 host sites	39.0%	61.5%
2018-19	374 host sites	37.5%	60.3%
2019-20	431 host sites	36.6%	58.3%
2020-21	453 host sites	34.3%	44.3% (-14 pts)
2021-22	508 host sites	33.1%	NA





WHAT MIGHT **KEEP YOU FROM FILLING OUT THE FAFSA APPLICATION?**

Florida

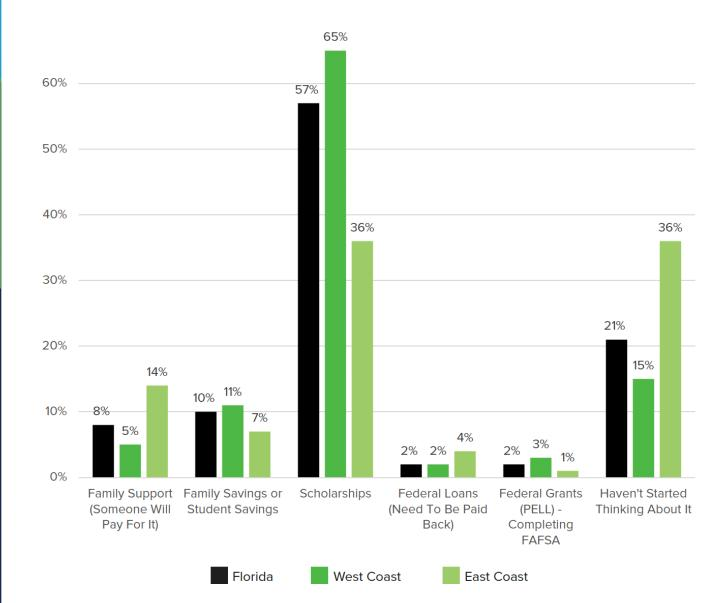
West Coast

East Coast









HOW DO YOU PLAN TO PAY FOR PLANS AFTER HIGH SCHOOL?

** According to the Federal Reserve, in 2018, 69% of students took out student loans and graduated with the average debt of \$29,800.









Breakout Stations

