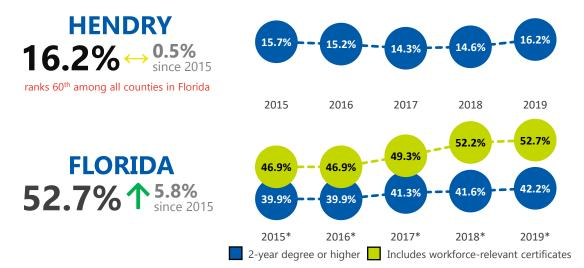
# **DEGREE ATTAINMENT PROFILE**



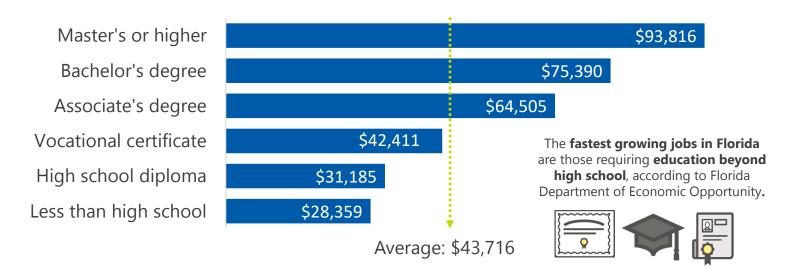


Residents with a high-quality degree or credential 1

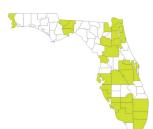


\*An estimated 10.5% of Florida residents and 8.1% of U.S. residents hold a workforce-relevant short-term credential, according to Lumina Foundation. Short-term credential data are not yet available at the county level.

## Median wages for local workers by education/training level 2



### Local College Access Networks



Local college access networks (LCANs) are organizations made up of community leaders who come together to create solutions and form partnerships to support local talent development. Currently, 82% of Floridians are supported by an LCAN.

LCANs serving Hendry County include:



#### **FUTUREMAKERS COALITION**

Serves Lee, Collier, Charlotte, Glades, and Hendry Counties www.futuremakerscoalition.com

## **DEGREE ATTAINMENT PROFILE**

**State of Florida** 

While 42.2% of all Floridians have a 2-year degree or higher, differences in attainment exist by race and ethnicity...



### Degree attainment by county & age group 2

| County    | 25 to 34 | 25 to 64 | County              | 25 to 34 | 25 to 64 |
|-----------|----------|----------|---------------------|----------|----------|
| Alachua   | 59.7%    | 56.3%    | Hardee              | 14.0%    | 14.5%    |
| Baker     | 21.4%    | 23.2%    | Hendry              | 14.6%    | 16.2%    |
| Bay       | 33.7%    | 35.4%    | Hernando            | 24.9%    | 30.0%    |
| Bradford  | 17.7%    | 17.1%    | Highlands           | 19.6%    | 24.5%    |
| Brevard   | 43.9%    | 44.8%    | Hillsborough        | 46.2%    | 45.3%    |
| Broward   | 45.2%    | 44.5%    | Holmes              | 13.4%    | 16.3%    |
| Calhoun   | 20.8%    | 15.0%    | <b>Indian River</b> | 32.7%    | 37.2%    |
| Charlotte | 26.6%    | 31.2%    | Jackson             | 15.4%    | 19.2%    |
| Citrus    | 23.1%    | 27.1%    | Jefferson           | 17.5%    | 27.6%    |
| Clay      | 39.3%    | 38.3%    | Lafayette           | 18.0%    | 14.8%    |
| Collier   | 36.1%    | 39.4%    | Lake                | 37.9%    | 36.2%    |
| Columbia  | 22.2%    | 25.4%    | Lee                 | 33.9%    | 36.1%    |
| DeSoto    | 10.7%    | 13.4%    | Leon                | 60.0%    | 56.5%    |
| Dixie     | 14.2%    | 15.5%    | Levy                | 21.9%    | 24.2%    |
| Duval     | 42.8%    | 41.3%    | Liberty             | 22.7%    | 18.7%    |
| Escambia  | 41.9%    | 40.4%    | Madison             | 23.9%    | 24.1%    |
| Flagler   | 33.5%    | 33.6%    | Manatee             | 34.0%    | 37.9%    |
| Franklin  | 9.2%     | 22.9%    | Marion              | 25.2%    | 28.0%    |
| Gadsden   | 22.8%    | 22.8%    | Martin              | 37.4%    | 45.0%    |
| Gilchrist | 19.5%    | 25.2%    | Miami-Dade          | 46.3%    | 42.5%    |
| Glades    | 10.3%    | 13.5%    | Monroe              | 41.5%    | 42.4%    |
| Gulf      | 24.0%    | 27.4%    | Nassau              | 30.5%    | 36.0%    |
| Hamilton  | 6.3%     | 11.4%    | Okaloosa            | 43.7%    | 43.4%    |

| 25 to 34 | 25 to 64  |
|----------|---|
| 18.8%    | 18.6%   |
| 51.6%    | 47.8%   |
| 36.3%    | 35.6%   |
| 45.0%    | 46.2%   |
| 38.2%    | 38.0%   |
| 44.4%    | 43.8%   |
| 30.3%    | 30.4%   |
| 20.4%    | 19.8%   |
| 40.6%    | 42.8%   |
| 37.7%    | 42.5%   |
| 57.2%    | 56.0%   |
| 52.2%    | 55.7%   |
| 31.3%    | 31.7%   |
| 12.3%    | 29.3%   |
| 23.7%    | 23.4%   |
| 13.4%    | 17.4%   |
| 16.9%    | 18.3%   |
| 34.6%    | 36.5%   |
| 24.5%    | 25.8%   |
| 31.7%    | 35.8%   |
| 16.3%    | 17.9%   |
| 42.7%    | 42.2%   |
| 45.8%    | 43.8%   |
|          | 18.8% 51.6% 36.3% 45.0% 38.2% 44.4% 30.3% 20.4% 40.6% 37.7% 57.2% 52.2% 31.3% 12.3% 23.7% 13.4% 16.9% 34.6% 24.5% 31.7% 16.3% 42.7% |

#### **DATA NOTES**

Front Page 1. County: High-quality degrees and credentials includes associate's degrees or higher for residents aged 25-64; U.S. Census Bureau, American Community Survey 5-year estimate, 2019; Florida: High-quality degrees and credentials include postsecondary certificates (after 2014) and associate's degree or higher for residents aged 25-64; U.S. Census Bureau, American Community Survey 1-year estimate, 2019 and Lumina Foundation Stronger Nation Report. 2. Average Earnings: Florida Department of Economic Opportunity, 2019.

Back Page: All data are for Florida residents ages 25 to 64 unless otherwise labeled. 1. Degree attainment by race/ethnicity: U.S. Census Bureau, 2017-19 American Community Survey PUMS file. 3. Degree attainment by county and age: U.S. Census Bureau, 2019 American Community Survey 5-year estimates.

