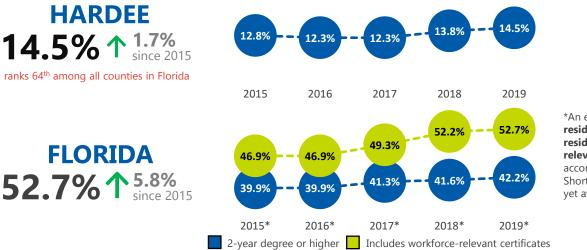
DEGREE ATTAINMENT PROFILE



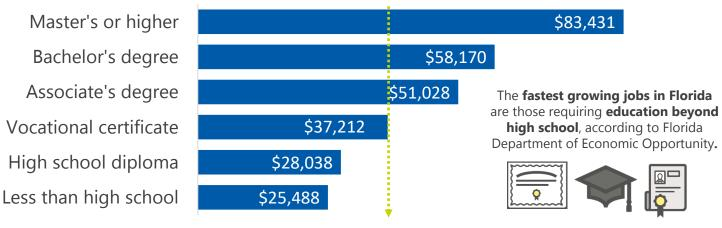


Residents with a high-quality degree or credential 1



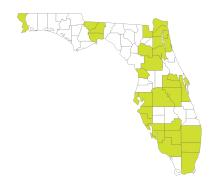
*An estimated 10.5% of Florida residents and 8.1% of U.S. residents hold a workforce-relevant short-term credential, according to Lumina Foundation. Short-term credential data are not yet available at the county level.

Median wages for local workers by education/training level 2



Average: \$36,868

Local College Access Networks



Local college access networks (LCANs) are organizations made up of community leaders who come together to create solutions and form partnerships to support local talent development. Currently, 82% of Floridians are supported by an LCAN.

DEGREE ATTAINMENT PROFILE

State of Florida

While 42.2% of all Floridians have a 2-year degree or higher, differences in attainment exist by race and ethnicity...



Degree attainment by county & age group 2

County	25 to 34	25 to 64	County	25 to 34	25 to 64
Alachua	59.7%	56.3%	Hardee	14.0%	14.5%
Baker	21.4%	23.2%	Hendry	14.6%	16.2%
Bay	33.7%	35.4%	Hernando	24.9%	30.0%
Bradford	17.7%	17.1%	Highlands	19.6%	24.5%
Brevard	43.9%	44.8%	Hillsborough	46.2%	45.3%
Broward	45.2%	44.5%	Holmes	13.4%	16.3%
Calhoun	20.8%	15.0%	Indian River	32.7%	37.2%
Charlotte	26.6%	31.2%	Jackson	15.4%	19.2%
Citrus	23.1%	27.1%	Jefferson	17.5%	27.6%
Clay	39.3%	38.3%	Lafayette	18.0%	14.8%
Collier	36.1%	39.4%	Lake	37.9%	36.2%
Columbia	22.2%	25.4%	Lee	33.9%	36.1%
DeSoto	10.7%	13.4%	Leon	60.0%	56.5%
Dixie	14.2%	15.5%	Levy	21.9%	24.2%
Duval	42.8%	41.3%	Liberty	22.7%	18.7%
Escambia	41.9%	40.4%	Madison	23.9%	24.1%
Flagler	33.5%	33.6%	Manatee	34.0%	37.9%
Franklin	9.2%	22.9%	Marion	25.2%	28.0%
Gadsden	22.8%	22.8%	Martin	37.4%	45.0%
Gilchrist	19.5%	25.2%	Miami-Dade	46.3%	42.5%
Glades	10.3%	13.5%	Monroe	41.5%	42.4%
Gulf	24.0%	27.4%	Nassau	30.5%	36.0%
Hamilton	6.3%	11.4%	Okaloosa	43.7%	43.4%

25 to 34	25 to 64
18.8%	18.6%
51.6%	47.8%
36.3%	35.6%
45.0%	46.2%
38.2%	38.0%
44.4%	43.8%
30.3%	30.4%
20.4%	19.8%
40.6%	42.8%
37.7%	42.5%
57.2%	56.0%
52.2%	55.7%
31.3%	31.7%
12.3%	29.3%
23.7%	23.4%
13.4%	17.4%
16.9%	18.3%
34.6%	36.5%
24.5%	25.8%
31.7%	35.8%
16.3%	17.9%
42.7%	42.2%
45.8%	43.8%
	18.8% 51.6% 36.3% 45.0% 38.2% 44.4% 30.3% 20.4% 40.6% 37.7% 57.2% 52.2% 31.3% 12.3% 23.7% 13.4% 16.9% 34.6% 24.5% 31.7% 16.3% 42.7%

DATA NOTES

Front Page 1. County: High-quality degrees and credentials includes associate's degrees or higher for residents aged 25-64; U.S. Census Bureau, American Community Survey 5-year estimate, 2019; Florida: High-quality degrees and credentials include postsecondary certificates (after 2014) and associate's degree or higher for residents aged 25-64; U.S. Census Bureau, American Community Survey 1-year estimate, 2019 and Lumina Foundation Stronger Nation Report. 2. Average Earnings: Florida Department of Economic Opportunity, 2019.

Back Page: All data are for Florida residents ages 25 to 64 unless otherwise labeled. 1. Degree attainment by race/ethnicity: U.S. Census Bureau, 2017-19 American Community Survey PUMS file. 3. Degree attainment by county and age: U.S. Census Bureau, 2019 American Community Survey 5-year estimates.

