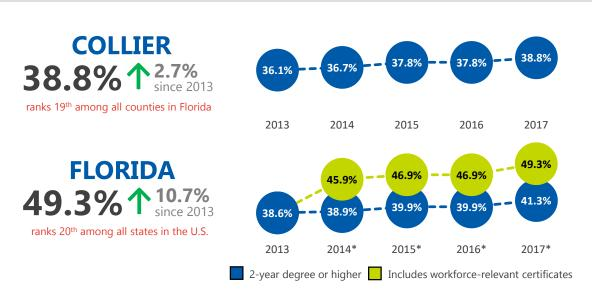
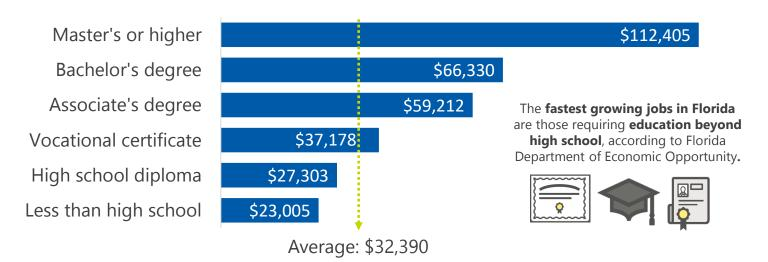
DEGREE ATTAINMENT PROFILECollier

Residents with a high-quality degree or credential 1



*An estimated **8% of Florida** residents and **5.2% of U.S.** residents hold a workforce-relevant certificate, according to Lumina Foundation.
Certificate data are not yet available at the county level.

Median wages for local workers by education/training level 2



Local College Access Networks



Local college access networks (LCANs) are organizations made up of community leaders who come together to create solutions and form partnerships to support local talent development. Currently, 78% of Floridians are supported by an LCAN.

LCANs serving Collier County include:



FUTURE READY COLLIER

Collier County www.futurereadycollier.org

Future/Makers Coalition

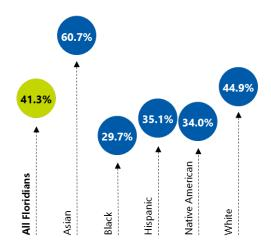
FUTUREMAKERS COALITION

Serves Lee, Collier, Charlotte, Glades, and Hendry Counties www.futuremakerscoalition.com

DEGREE ATTAINMENT PROFILE

State of Florida

While 41.3% of all Floridians have a 2-year degree or higher, differences in attainment exist by race and ethnicity...



Degree attainment by county & age group 2

County	25 to 34	25 to 64
Alachua	59.8%	53.6%
Baker	23.0%	21.8%
Bay	33.4%	34.0%
Bradford	19.5%	19.8%
Brevard	43.4%	43.2%
Broward	44.6%	43.9%
Calhoun	21.9%	15.1%
Charlotte	27.8%	30.8%
Citrus	21.1%	26.0%
Clay	34.5%	36.3%
Collier	35.2%	38.8%
Columbia	25.0%	27.7%
DeSoto	12.0%	13.3%
Dixie	12.5%	14.3%
Duval	42.2%	40.2%
Escambia	43.3%	41.8%
Flagler	34.6%	32.1%
Franklin	9.3%	22.4%
Gadsden	19.5%	22.8%
Gilchrist	17.8%	25.3%
Glades	14.3%	17.3%
Gulf	18.4%	24.8%
Hamilton	6.0%	14.9%

County	25 to 34	25 to 64
Hardee	10.2%	12.3%
Hendry	10.8%	14.3%
Hernando	25.7%	29.4%
Highlands	16.1%	25.7%
Hillsborough	44.7%	43.8%
Holmes	12.5%	17.2%
Indian River	32.4%	36.9%
Jackson	16.6%	20.8%
Jefferson	18.6%	29.4%
Lafayette	21.4%	20.3%
Lake	36.0%	34.2%
Lee	33.0%	35.5%
Leon	59.8%	56.4%
Levy	16.7%	19.6%
Liberty	15.7%	16.3%
Madison	27.6%	22.6%
Manatee	32.5%	37.1%
Marion	25.0%	27.9%
Martin	37.4%	43.4%
Miami-Dade	43.7%	40.2%
Monroe	40.4%	40.2%
Nassau	32.2%	35.0%
Okaloosa	42.0%	41.6%

County	25 to 34	25 to 64
Okeechobee	19.8%	18.6%
Orange	48.7%	45.8%
Osceola	31.0%	31.2%
Palm Beach	42.5%	44.4%
Pasco	39.7%	37.4%
Pinellas	42.8%	42.6%
Polk	28.3%	29.3%
Putnam	20.5%	18.6%
Santa Rosa	40.2%	42.1%
Sarasota	35.5%	40.8%
Seminole	56.0%	55.0%
St. Johns	49.4%	54.1%
St. Lucie	28.1%	30.7%
Sumter	12.0%	31.6%
Suwannee	14.3%	19.5%
Taylor	15.1%	19.0%
Union	11.5%	16.3%
Volusia	33.0%	34.4%
Wakulla	18.4%	26.0%
Walton	27.1%	34.5%
Washington	13.9%	17.9%
Florida	42.2%	41.3%
United States	44.7%	42.4%

DATA NOTES

Front Page 1. County: High-quality degrees and credentials includes associate's degrees or higher for residents aged 25-64; U.S. Census Bureau, American Community Survey 5-year estimate, 2017; Florida: High-quality degrees and credentials include postsecondary certificates (after 2014) and associate's degree or higher for residents aged 25-64; U.S. Census Bureau, American Community Survey 1-year estimate, 2017 and Lumina Foundation Stronger Nation Report. 2. Median Earnings: Florida Department of Economic Opportunity, 2017.

Back Page: All data are for Florida residents ages 25 to 64 unless otherwise labeled. 1. Degree attainment by race/ethnicity: U.S. Census Bureau, 2015-17 American Community Survey PUMS file. 3. Degree attainment by county and age: U.S. Census Bureau, 2017 American Community Survey 5-year estimates.

The Florida College Access Network's mission is to create and strengthen a statewide network that catalyzes and supports communities to improve college and career preparation, access, and completion for all students. For more information, visit www.floridacollegeaccess.org.

